
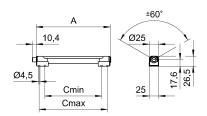
Surface-mounted luminaire LINURA.edge LEA 100/YEL/S

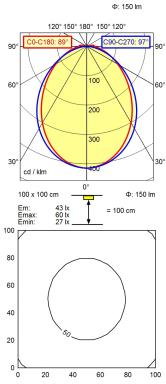
114100000-00804404











light sourceLEDwork equipmentwithoutconnected load22-26 V, DCpower consumptionenv. 3,0 Wluminous fluxapprox. 150 lmluminous efficiencyapprox. 50 lm/W

light distributiondirectbeam angle89° / 97°colour temperatureyellowglare controlscreensystem of protectionIP 54class of protectionIII

technology switchable operation external

cover

housing aluminium/plastic; anodised, painted; aluminium

coloured anodised Acrylic satine env. 0,090 kg

weight (net)env. 0,090 kgmains leadbuilt-in plug; M12-A-5designmounted version

fastening bracket

dimension A=195mm,Cmin=150mm,Cmax=180mm